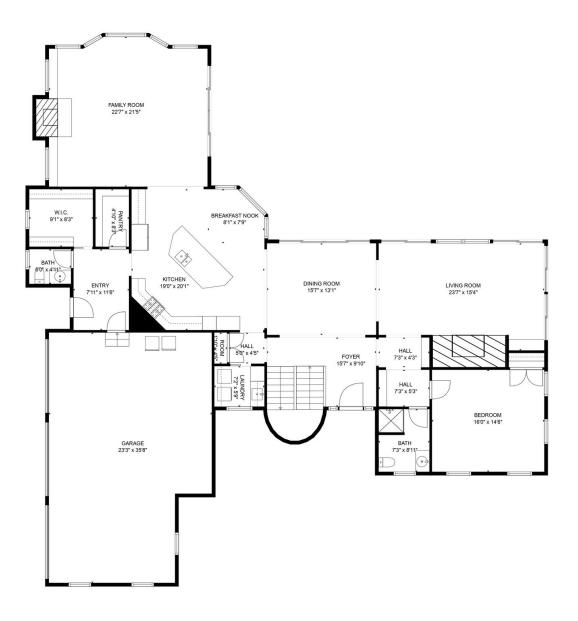
3 Skytop Drive

MAIN FLOOR



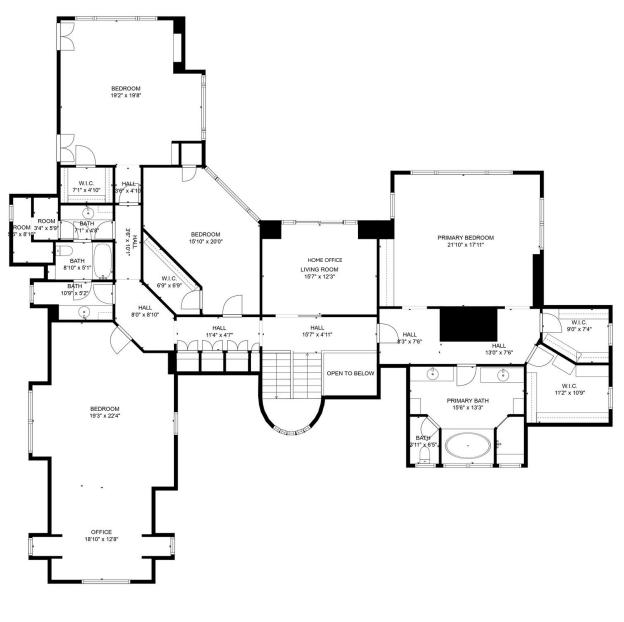
Estimated areas GLA Below Ground: 0 sq. ft, excluded 3201 sq. ft GLA FLOOR 2: 2481 sq. ft, excluded 818 sq. ft GLA FLOOR 3: 3091 sq. ft, excluded 71 sq. ft Total GLA 5572 sq. ft, total scanned area 9614 sq. ft

MEASUREMENTS ARE CALCULATED BY CUBICASA TECHNOLOGY. DEEMED HIGHLY RELIABLE BUT NOT GUARANTEED.



3 Skytop Drive

SECOND FLOOR



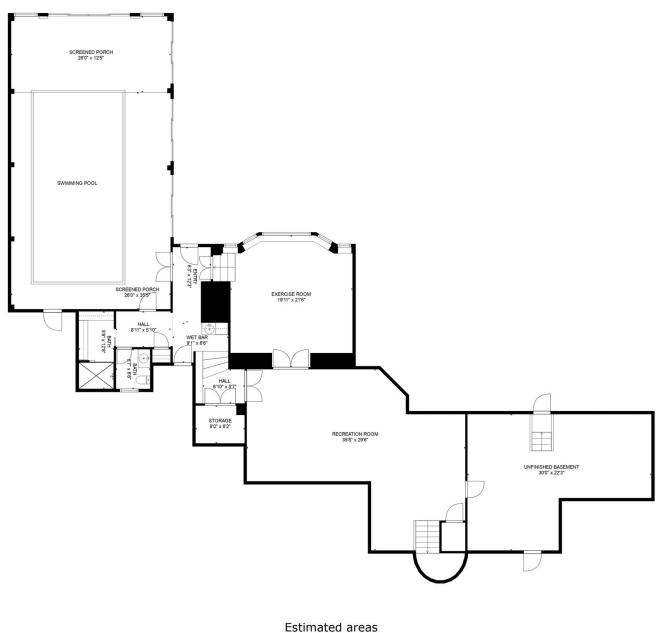
Estimated areas GLA Below Ground: 0 sq. ft, excluded 3201 sq. ft GLA FLOOR 2: 2481 sq. ft, excluded 818 sq. ft GLA FLOOR 3: 3091 sq. ft, excluded 71 sq. ft Total GLA 5572 sq. ft, total scanned area 9614 sq. ft

MEASUREMENTS ARE CALCULATED BY CUBICASA TECHNOLOGY. DEEMED HIGHLY RELIABLE BUT NOT GUARANTEED.



3 Skytop Drive

LOWER LEVEL



GLA Below Ground: 0 sq. ft, excluded 3201 sq. ft GLA FLOOR 2: 2481 sq. ft, excluded 818 sq. ft GLA FLOOR 3: 3091 sq. ft, excluded 71 sq. ft Total GLA 5572 sq. ft, total scanned area 9614 sq. ft

MEASUREMENTS ARE CALCULATED BY CUBICASA TECHNOLOGY. DEEMED HIGHLY RELIABLE BUT NOT GUARANTEED.

